

Monthly Performance Pack June 2010



Monthly summary - June 2010



Index

	<u>Page</u>
Overview for BBC iPlayer across all platforms	4
Monthly requests	7
Average daily requests	8
Average daily users	9
Weekly requests	10
Weekly users	11
Minutes per user per week	12
Top TV programmes	13
Top radio programmes	14
Live vs on-demand	15
Use of BBC iPlayer for TV by time of day	16
Use of BBC iPlayer for radio by time of day	17
Profile of BBC iPlayer users	18
Glossary	19

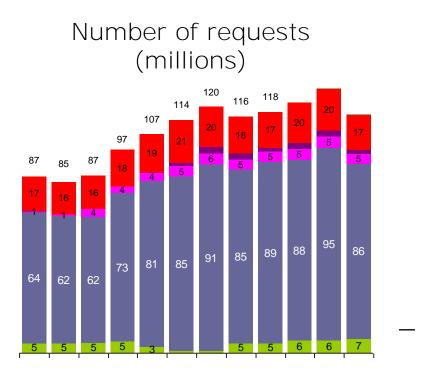


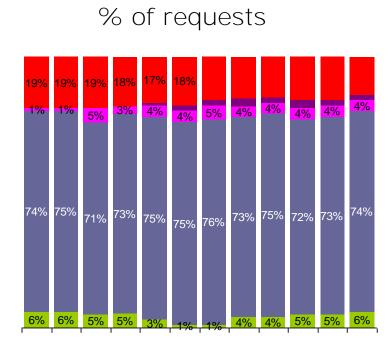
Total monthly BBC iPlayer requests across all



Requests for programmes by device type Includes Virgin Media

In June, the number of BBC iPlayer requests for programmes by platform/device grew notably on mobile devices; the remainder of delivery types all saw decreases.





Virgin Media data arrives later than online stats, therefore the remainder of this report is only for the online BBC iPlayer, available via computer / mobile / games consoles.

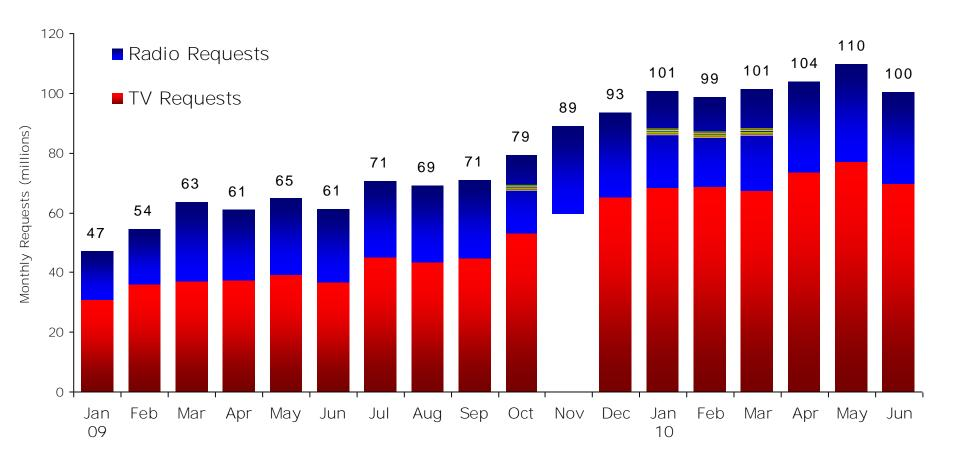
Notes on figures in this report

These notes apply to pages 4 to 17 in this pack and should be included as footnotes as relevant when quoting any of these figures. A **glossary** is on page 19.

- This data is collected via a BBC internal data warehouse (BBC iStats). The methodology adheres to industry standard guidelines as defined by JICWEBs and ABCe, with the exception that the BBC data is based on a 25% sample of users and not 100%. The BBC are working towards 100% sample over the coming months
- In 2009 the BBC refined its methodology for measuring AV requests, so figures for 2007/8 are not comparable. There may be further changes in the data in future releases as we continue to refine the methodology
- Please quote the source of these figures as "BBC iStats"
- Unless specified otherwise, figures include requests for both

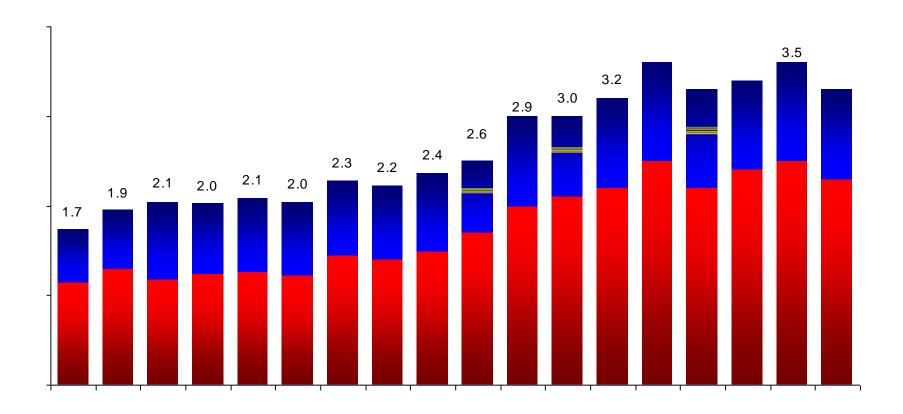
Monthly BBC iPlayer online requests

There were a total of 100.2m



Average daily BBC iPlayer requests

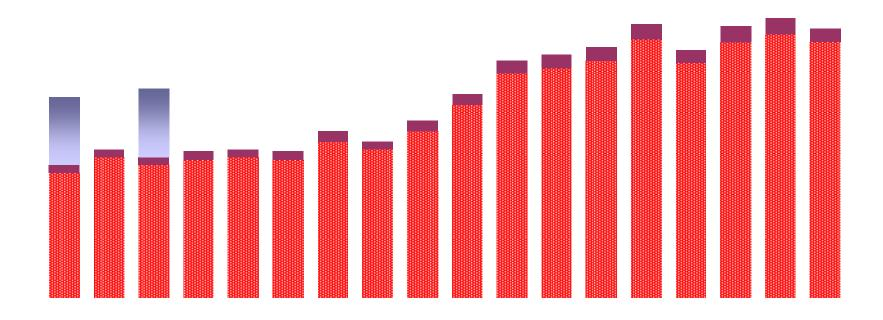
During June 2010 there were **3.3m** requests per day on average – 1 million per day for radio programmes and 2.3 million for TV programmes.





Average daily BBC iPlayer users

June 2010 saw an average of 1.3 million users per day, with just under 1m for TV content, 0.3m for radio content and 0.05m using both.

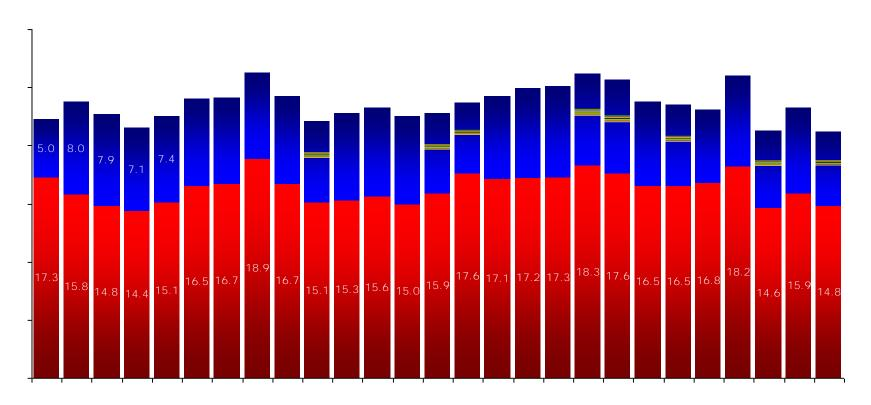




Weekly BBC iPlayer requests - latest 6 months

There were technical problems with the BBC iPlayer stats system on 10-11 June, which resulted in double-counting of some requests. The week of 7-13 June looks strong in the graph below, but this is only because of this problem.

BBC iStats overcounting

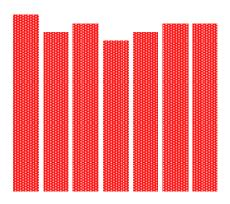




Weekly BBC iPlayer users - latest 6 months

There were technical problems with the BBC iPlayer stats system on 10-11 June, which resulted in double-counting of some requests. The week of 7-13 June looks strong in the graph below, but this is only because of this problem.

BBC iStats overcounting on 10-11 June due to technical problems

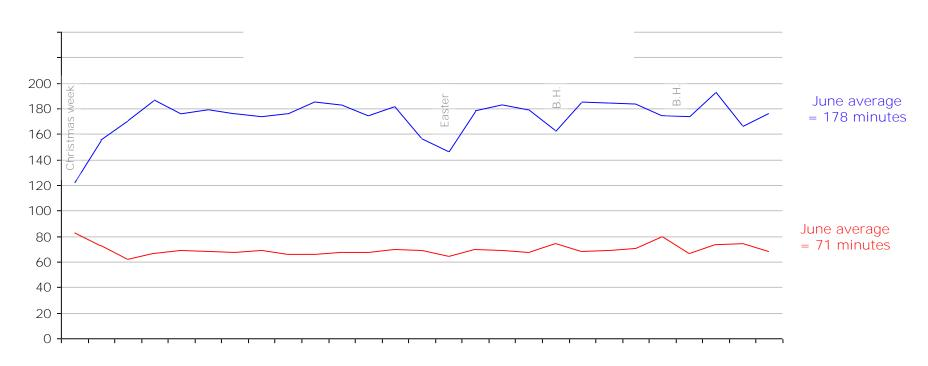


Requests and average minutes per user per week

On a weekly basis, each user of TV on BBC iPlayer is requesting just under 4 programmes, and streaming just over an hour of content. Each weekly user of radio content is requesting just under 5 programmes, and is streaming around three hours of radio content.

Holidays show an increase in TV stream durations and a corresponding dip for audio.

Average weekly minutes streamed, per user, per week





BBC iPlayer - top 20 TV episodes June 2010

BBC iPLAYER TOP 20 TV EPI SODE - ALL

Total requests per episode

1	Doctor Who Series 5 Episode 12	1,326,000
2	Doctor Who Series 5 Episode 11	1,288,000
3	Doctor Who Series 5 Episode 10	1,134,000
4	Junior Apprentice Episode 5	680,000
5	Junior Apprentice Episode 6	679,000
6	EastEnders 15/06/10	679,000
7	Mock the Week Series 9 Episode 1	627,000
8	MOTD World Cup Slov v England 23 rd Jun	626,000
9	EastEnders 10/06/10	610,000



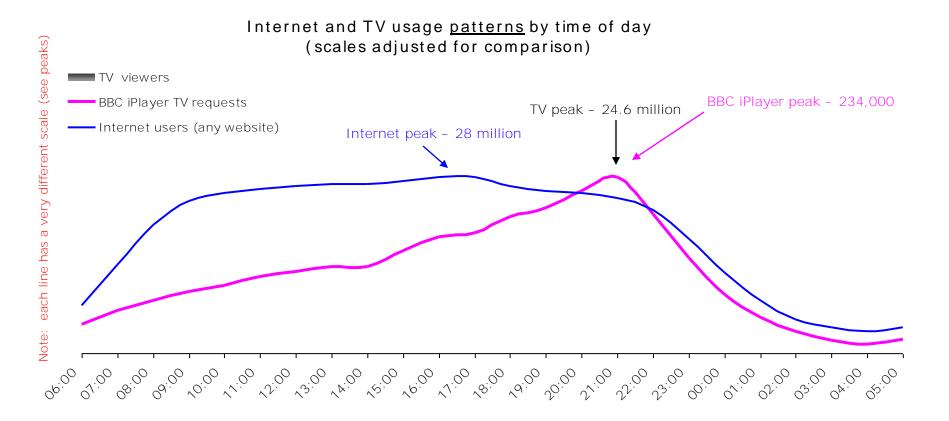
BBC iPlayer - top 20 radio episodes June 2010

BBC iPLAYER TOP 20 RADIO EPISODE - ALL



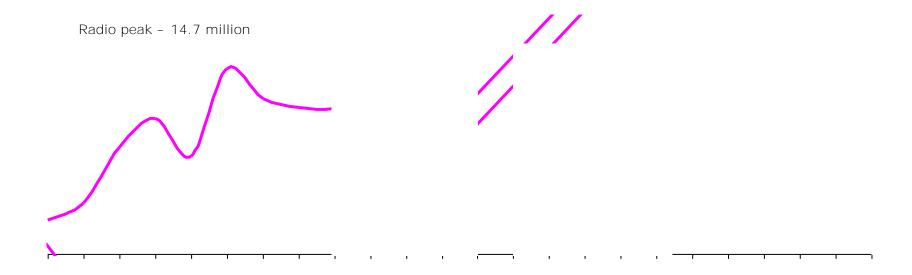
BBC iPlayer - use for TV by time of day, June 2010

The scale for each line on this graph is different - traditional TV viewing is far higher than BBC iPlayer use. However it shows the **relative usage pattern** by time of day - with BBC iPlayer use (for TV) being closer to the pattern of TV viewing, than of internet use, with proportionally more viewing in daytime and late peak.





BBC iPlayer - use for radio by time of day, June 2010



BBC iPlayer use by demographic

The profile of users of the BBC iPlayer is measured on a monthly survey of 700 UK adults. The gender profile has been stable for gender recently, but during Q1 2010 the number of users aged 55+ increased to make up 20%.

